ŠKODA

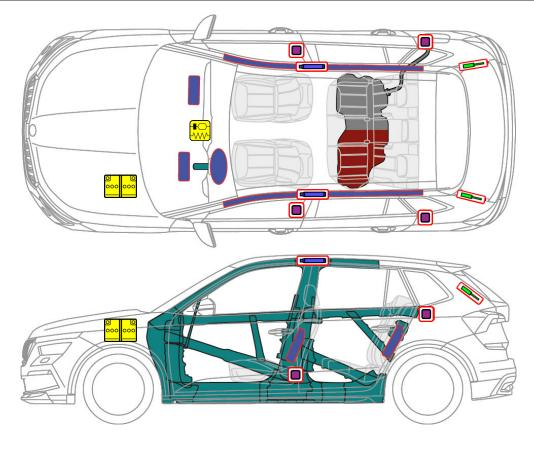


ŠKODA KAMIQ (from 2019)









Legend



Airbag



Stored gas inflator



Seat belt pretension-



SRS control unit



Pedestrian protection active system



Automatic rollover protection system



Gas strut / Preloaded spring

Ultra ca-

voltage

cable

pacitor, low



High strength zone

Fuel tank



Zone requiring special attention

Gas tank



Safety valve



Battery low voltage

High volt-

pack

age battery



High voltage power



High voltage device that disconnects high voltage



Fuse box disabling high voltage



High voltage ultra-capac-



Fuel tank content gasoline/ ethanol



Fuel tank content Diesel



ŠKODA KAMIQ (from 2019)



1. Identification / recognition







2. Immobilisation / stabilisation / lifting

2A - Immobilisation / stabilisation



Automatic gearbox

- **1.** Shift selector lever into position "P".
- **2.** Secure the vehicle with the parking brake.



Manual gearbox

- **1.** Put the shift lever into neutral position.
- **2.** Secure the vehicle with the parking brake.



Turn the ignition key to the "OFF position" and remove it

or



Press the START-STOP button.




Remove the key from the vehicle.

2B - Lifting

Lifting points





3. Disable direct hazards / safety regulations

3A - Shut power off



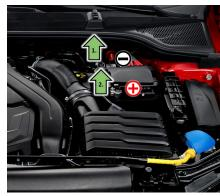








- a) Locate the 12 V battery in the engine compartment, see chapter 3B.
- b) Disconnect the 12V battery from the vehicle electrical system using a suitable tool.
- 1. Disconnect the negative pole (-).
- 2. Disconnect the positive pole (+).



ID-Number	Version num- ber	Version date	Page	
TMB- NW	06	11/2021	2 of 4	

ŠKODA



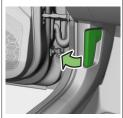
ŠKODA KAMIQ (from 2019)



3B - Access to 12V battery











4. Access to the occupants

High strength body areas



Glass types: 1. Laminated safety glass **2.** Toughened safety glass



5. Stored energy / liquids / gases / solids

	50L
	50L
000 000	12V
禁	0,43Kg

6. In case of fire













Use appropriate protective equipment!

7. In case of submersion

After recovering the vehicle from the water, drain the water.

Use appropriate protective equipment!

ID-Number	Version num- ber	Version date	Page
TMB- NW	06	11/2021	3 of 4

ŠKODA



ŠKODA KAMIQ (from 2019)



8. Towing / transportation / storage

Do not tow the vehicle on the front axles.



10. Explanation of pictograms used

	¥				B		<u>^</u>	
Flamma- ble	Environ- mental hazard	Corrosives	Hazardous to the human health	Explosive	Vehicle on fuel of liquid group 2	Vehicle on fuel of liquid group 1	General warning sign	Lifting po- int; central support
(September 1)		%		*				
Use water to extin- guish the fire	Bonnet	Device to shut down power in vehicle	Remove smart key	Air-con- ditioning compo- nent				