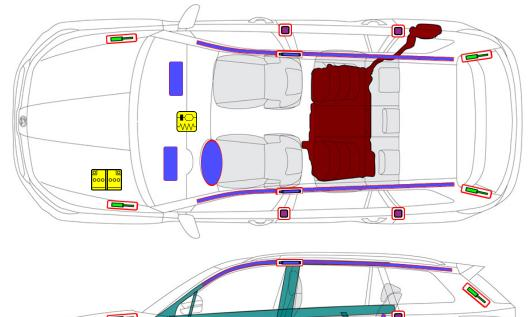


ŠKODA KODIAQ, KODIAQ RS (from 2021)









Legend



Airbag



Stored gas inflator



Seat belt pretension-er



SRS control unit



Pedestrian protection active system



Automatic rollover protection system



Gas strut / Preloaded spring



High strength zone

Fuel tank



Zone requiring special attention

Gas tank



Safety valve



Battery low voltage

High volt-

pack

age battery



Ultra capacitor, low voltage

High volt-

age power

cable



High voltage device that disconnects high voltage



Fuse box disabling high voltage



High voltage ultra-capac-



Fuel tank content gasoline/ ethanol



Fuel tank content Diesel



ŠKODA KODIAQ, KODIAQ RS (from 2021)



1. Identification / recognition

Lettering KODIAQ on the tailgate.





Lettering KODIAQ RS on the tailgate.





2. Immobilisation / stabilisation / lifting

2A - Immobilisation / stabilisation



Automatic gearbox

- **1.** Shift selector lever into position "P".
- **2.** Secure the vehicle with the parking brake.



Manual gearbox

- **1.** Put the shift lever into neutral position.
- **2.** Secure the vehicle with the parking brake.



Turn the ignition key to the "OFF position" and remove it

or

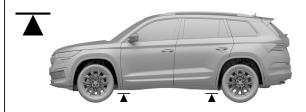


Press the START-STOP button.



Remove the key from the vehicle.

2B - Lifting **Lifting points**





3. Disable direct hazards / safety regulations

3A - Shut power off








See chapter 2A



- a) Locate the 12 V battery in the engine compartment, see chapter 3B.
- b) Disconnect the 12V battery from the vehicle electrical system using a suitable tool.
- **1.** Disconnect the negative pole (-).
- **2.** Disconnect the positive pole (+).



ID-Number	Version number Version date		Page
TMB- NS	01	12/2021	2 of 4



ŠKODA KODIAQ, KODIAQ RS (from 2021)



3B - Access to 12V battery











4. Access to the occupants

High strength body areas



Glass types: 1. Laminated safety glass **2.** Toughened safety glass



5. Stored energy / liquids / gases / solids

	63L
	63L
000 000	12V
*	0,5Kg

6. In case of fire













Use appropriate protective equipment!

7. In case of submersion

After withdrawing the vehicle from the water, allow the water to drain. Use appropriate protective equipment!

ID-Number	Version num- ber	Version date	Page
TMB- NS	01	12/2021	3 of 4



ŠKODA KODIAQ, KODIAQ RS (from 2021)



8. Towing / transportation / storage

Do not tow the vehicle on the front axles.



10. Explanation of pictograms used

	Flammable	***	Environmental hazard		Corrosives
	Hazardous to the hu- man health		Explosive	Bì	Vehicle on fuel of liquid group 2
*	Air-conditioning component	<u>^</u>	General warning sign		Vehicle on fuel of liquid group 1
(A)	Use water to extinguish the fire		Bonnet		Remove smart key
	Lifting point; central support				

ID-Number	Version num- ber	Version date	Page
TMB- NS	01	12/2021	4 of 4