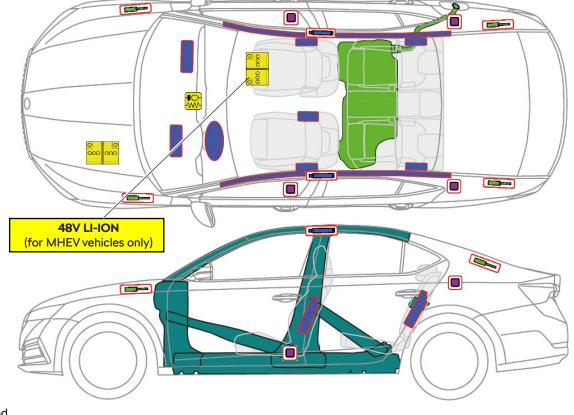


ŠKODA OCTAVIA IV, OCTAVIA IV MHEV (from 2020)









Legend



Airbag



Stored gas inflator



Seat belt pretensioner



SRS control unit



Pedestrian protection active system



Automatic rollover protection system



Gas strut / Preloaded spring

Ultra ca-

voltage

cable

pacitor, low



High strength zone

Fuel tank



Zone requiring special attention

Gas tank



Safety valve



Battery low voltage

High volt-

pack

age battery



High voltage power



High voltage device that disconnects high voltage



Fuse box disabling high voltage



voltage ultra-capacitor

ID-Number	Version num- ber	Version date	Page
SK 381_GD_en	09	12/2021	1 of 4



ŠKODA OCTAVIA IV, OCTAVIA IV MHEV (from 2020)



1. Identification / recognition

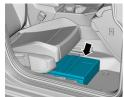
Lettering **OCTAVIA** on the tailgate.



MHEV vehicles

Lettering e-TEC on the tailgate. 48V LI-ION battery located underneath the





passenger seat.

2. Immobilisation / stabilisation / lifting

A - Immobilisation / stabilisation



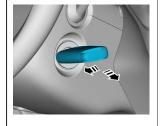
Automatic gearbox

- 1. Shift selector lever into position "P".
- 2. Secure the vehicle with the parking brake.



Manual gearbox

- 1. Put the shift lever into neutral position.
- **2.** Secure the vehicle with the parking brake.



Turn the ignition key to the "OFF position" and remove it

or



Press the START-STOP button.




Remove the key from the vehicle (distance to the vehicle> 5m).

B - Lifting

Lifting points





3. Disable direct hazards / safety regulations

Deactivate the vehicle's 12V on-board voltage in the engine compartment





Disconnect the 12V vehicle electrical system battery in the engine compartment from the electrical system using a suitable tool.

- 1. Disconnect the negative pole (-).
- 2. Disconnect the positive pole (+).



ID-Number	Version num- ber	Version date	Page
SK 381_GD_en	09	12/2021	2 of 4



ŠKODA OCTAVIA IV, OCTAVIA IV MHEV (from 2020)

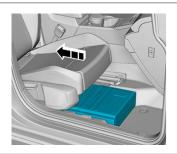


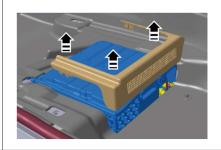
Deactivating the 48 V system of the vehicle


Only applies to MHEV vehicles from MY 2020 with the engine 1.0 I / 81 kW TSI, DLAA, 1.5 I / 110 kW TSI, DFYA.



Disconnect the 48V battery from the vehicle electrical system in the area under the passenger seat.







In the event of an accident in which the airbag is deployed, the 48 V electrical system is automatically deactivated.

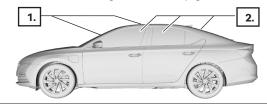
4. Access to the occupants

High strength body areas

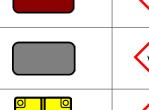




Glass types: 1. Laminated safety glass 2. Toughened safety glass



5. Stored energy / liquids / gases / solids















45L









12V











48V







0,5Kg

	ID-Number	Version num- ber	Version date	Page
	SK 381_GD_en	09	12/2021	3 of 4



ŠKODA OCTAVIA IV, OCTAVIA IV MHEV (from 2020)



6. In case of fire













If damaged or improperly used, lithium-ion batteries can self-ignite promptly or with a time delay or re-ignite after the fire!

Wear appropriate protective equipment!



7. In case of submersion

After pulling the vehicle out of the water, deactivate the 48V system (see chapter 3, page 3) and drain the water. Wear appropriate protective equipment!

8. Towing / transportation / storage

Do not tow the vehicle on the front axles.

Park the vehicle at a desired safe distance from buildings and other vehicles (quarantine area).



10. Explanation of pictograms used

	***				B		<u> </u>	
Flamma- ble	Environ- mental hazard	Corrosives	Hazardous to the human health	Explosive	Vehicle on fuel of liquid group 2	Vehicle on fuel of liquid group 1	General warning sign	Lifting po- int; central support
		□ □ IR SS		*				
Use water to extin- guish the fire	Bonnet	Use thermal Infrared camera	Remove smart key	Air-con- ditioning compo- nent				

	ID-Number	Version num- ber	Version date	Page
	SK 381_GD_en	09	12/2021	4 of 4