



ŠKODA SUPERB PHEV HYBRID (from 2019)



1. Identification / recognition



Lack of engine noise does not mean vehicle is off. Silent movement or instant restart capability exists until vehicle is fully shut down. Wear appropriate PPE!

Lettering SUPERB iV on the tailgate.

Charging socket.

Engine compartment





707 k

932.91



2. Immobilisation / stabilisation / lifting

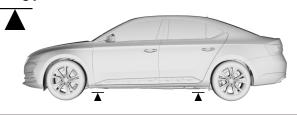
2A - Immobilisation / stabilisation

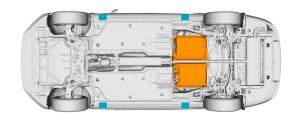


The electric engine is noiseless. The display in the combi (Powermeter) shows message whether the electric drive is switched off "OFF" or ready for operation "READY".

2B - Lifting

Lifting points





3. Disable direct hazards / safety regulations

3A - Deactivating the high-voltage system of the vehicle - main method for deactivation in the engine compartment

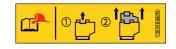


1. Locate the low-voltage device that disconnects high voltage on a beam in the engine compartment.

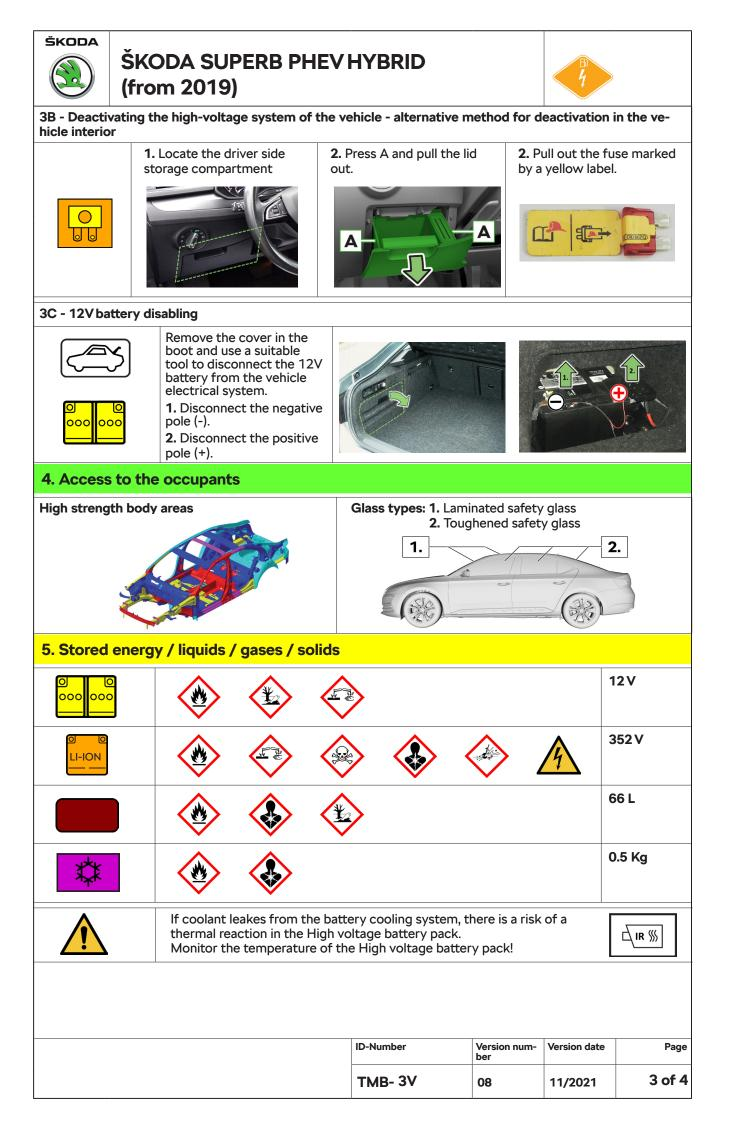




2. Open the disconnection point; follow the instructions on the yellow flag for the procedure.



ID-Number	Version num- ber	Version date	Page	
TMB- 3V	08	11/2021	2 of 4	





ŠKODA SUPERB PHEV HYBRID (from 2019)



6. In case of fire



High-voltage batteries can ignite by themselves. High-voltage batteries can ignite again after the fire has been extinguished. Wear appropriate protective equipment!

7. In case of submersion

After puling the vehicle out of the water, deactivate the high-voltage system (see Chapter 3) and drain the water. Wear appropriate protective equipment!

8. Towing / transportation / storage



Deactivate high-voltage system (see chapter 3). High-voltage batteries can ignite by themselves. High-voltage batteries can ignite again after the fire has been extinguished.

Park the vehicle at a desired safe distance from buildings and other vehicles (quarantine area).



10. Explanation of pictograms used

							- I	4
Flamma- ble	Environ- mental hazard	Corrosives	Hazardous to the human health	Explosive	Acute toxicity	Use water to extin- guish the fire	Hybrid Electric Vehicle on fuel of liquid group 2	Warning, Electricity
	*	<u>/</u>						
General warning sign	Air-con- ditioning compo- nent	Device to shut down power in vehicle	Bonnet	Boot	Remove smart key	Lifting po- int; central support	Use thermal Infrared camera	
				ID-Numbe	er	Version num-	Version date	Page

TMB-3V

ber

08

11/2021

4 of 4