ŠKODA

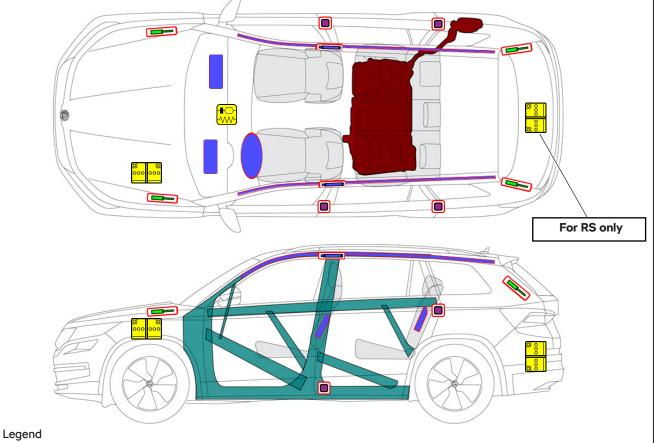


ŠKODA KODIAQ, KODIAQ RS (2016 - 2021)









Airbag



Stored gas inflator



Seat belt pretensioner



SRS control unit



Pedestrian protection active system



Automatic rollover protection system



Gas strut / Preloaded spring



High strength zone

Fuel tank



ing special attention

Gas tank

Zone requir-



Safety valve



Battery low voltage

High volt-

pack

age battery



Ultra capacitor, low voltage

High volt-

age power

cable



High voltage device that disconnects high voltage



Fuse box disabling high voltage



High voltage ultra-capac-



Fuel tank content gasoline/ ethanol



Fuel tank content Diesel



ŠKODA KODIAQ, KODIAQ RS (2016 - 2021)



1. Identification / recognition

Lettering KODIAQ on the tailgate.











2. Immobilisation / stabilisation / lifting

2A - Immobilisation / stabilisation



Automatic gearbox

- 1. Shift selector lever into position "P".
- 2. Secure the vehicle with the parking brake.



Manual gearbox

- 1. Put the shift lever into neutral position.
- 2. Secure the vehicle with the parking brake.



Turn the ignition key to the "OFF position" and remove

or



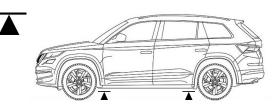
Press the START-STOP button.

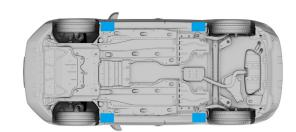


Remove the key from the vehicle.

2B - Lifting

Lifting points





3. Disable direct hazards / safety regulations

3A - Shut power off



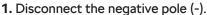
See chapter 2A



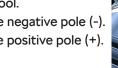
a) Locate the 12 V battery, see chapter 3B.



b) Disconnect the 12V battery from the vehicle electrical system using a suitable tool.



2. Disconnect the positive pole (+).









ID-Number	Version num-	Version date	Page
TMB- NS	05	12/2021	2 of 4

ŠKODA



ŠKODA KODIAQ, KODIAQ RS (2016 - 2021)



3B - Access to 12V battery - Engine compartment











3B - Access to 12V battery - Luggage compartment (Kodiaq RS)









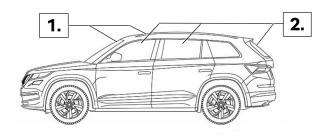


4. Access to the occupants

High strength body areas



Glass types: 1. Laminated safety glass 2. Toughened safety glass



5. Stored energy / liquids / gases / solids

	63L
	63L
000 000	12V
	0,5Kg

6. In case of fire















Use appropriate protective equipment!

ID-Number	Version num- ber	Version date	Page
TMB- NS	05	12/2021	3 of 4

ŠKODA



ŠKODA KODIAQ, KODIAQ RS (2016 - 2021)



7. In case of submersion

After withdrawing the vehicle from the water, allow the water to drain.
Use appropriate protective equipment!

8. Towing / transportation / storage

Do not tow the vehicle on the front axles.



10. Explanation of pictograms used

	Flammable	¥2>	Environmental hazard		Corrosives
	Hazardous to the hu- man health		Explosive	Bì	Vehicle on fuel of liquid group 2
*	Air-conditioning component	<u>^</u>	General warning sign		Vehicle on fuel of liquid group 1
(A)	Use water to extinguish the fire		Bonnet		Remove smart key
	Lifting point; central support		Boot		

ID-Number	Version num- ber	Version date	Page
TMB- NS	05	12/2021	4 of 4